

**DATA SHEET** 

# AF002N2-32, AF002N2-32LF: GaAs IC 15 dB Voltage Variable Attenuator Single Control 300 kHz-2 GHz

#### **Features**

- Single voltage control, positive or negative voltage
- Low-cost SOT-143 package
- 15 dB dynamic range
- Nonreflective
- Available lead (Pb)-free and RoHS-compliant MSL-1 @ 260 °C per JEDEC J-STD-020

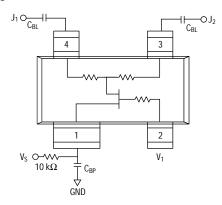
# **Description**

The AF002N2-32 is a single control nonreflective IC FET VVA ideal for AGC applications. Its low DC drain characteristic and size make it suitable for PCS and portable cellular markets. A positive control voltage may be used by adding two DC blocking capacitors ( $C_{BL}$ ) and one bypass capacitor ( $C_{BP}$ ).



Skyworks offers lead (Pb)-free, RoHS (Restriction of Hazardous Substances)-compliant packaging.

#### **Pin Out**



External components for positive voltage operation only.  $C_{BL} = 100 \ \text{pF}.$ 

# Electrical Specifications at 25 °C (0, -5 V)

Parameter <sup>(1)</sup>	Frequency	Min.	Тур.	Max.	Unit
Insertion loss $(V_1 = -5 V)^{(2)}$	300 kHz-0.5 GHz		3.1	3.3	dB
	300 kHz-1.0 GHz		3.3	3.5	dB
	300 kHz-2.0 GHz		3.5	3.8	dB
Attenuation $(V_1 = 0 V)$	300 kHz-0.5 GHz	18	20		dB
	300 kHz-1.0 GHz	14	16		dB
	300 kHz-2.0 GHz	10	12		dB
VSWR ( $V_1 = 0 \text{ to } -5 \text{ V}$ )	300 kHz-2.0 GHz		2.0:1	2.2:1	

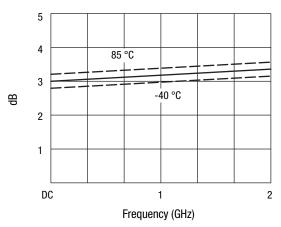
<sup>1.</sup> All measurements made in a 50  $\Omega$  system, unless otherwise specified

<sup>2.</sup> Insertion loss changes by 0.003 dB/°C.

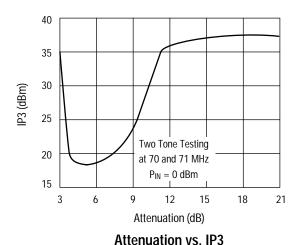
# Operating Characteristics at 25 °C (0, -5 V)

Parameter	Condition	Frequency	Min.	Тур.	Max.	Unit
Switching characteristics						
Rise, fall	10/90% or 90/10% RF			7		ns
On, off	50% CTL to 90/10% RF			10		ns
Video feedthru	$T_{RISE} = 1 \text{ ns, BW} = 500 \text{ MHz}$			20		mV
Input power for 1 dB compression	For all attenuation levels	0.05 GHz		-3		dBm
		0.90 GHz		0		dBm
Thermal resistance				25		°C/W
Control voltages	$V_{LOW} = 0$ to -0.2 V @ 20 μA max. $V_{HIGH} = -5$ V @ 50 μA max. to -8 V @ 200 μA max. $V_{S} = V_{HIGH} \pm 0.2$ V					

# Typical Performance Data (0, -5 V)



**Insertion Loss vs. Frequency** 



F = 500 MHz

-5

-4

-3

-2

-1

0

3 6 9 12 15 18 21

Attenuation (dB)

Attenuation vs. Control Voltage

## **Absolute Maximum Ratings**

Characteristic	Value
RF input power	10 mW > 500 MHz 0/-8 V 4 mW @ 50 MHz 0/-8 V
Control voltage	+0.2 V, -10 V
Operating temperature	-40 °C to +85 °C
Storage temperature	-65 °C to +150 °C

Performance is guaranteed only under the conditions listed in the specifications table and is not guaranteed under the full range(s) described by the Absolute Maximum specifications. Exceeding any of the absolute maximum/minimum specifications may result in permanent damage to the device and will void the warranty.

CAUTION: Although this device is designed to be as robust as possible, ESD (Electrostatic Discharge) can damage this device. This device must be protected at all times from ESD. Static charges may easily produce potentials of several kilovolts on the human body or equipment, which can discharge without detection. Industry-standard ESD precautions must be employed at all times.

0.004 (0.19 mm)

0.001 (0.03 mm)

#### **Truth Table**

## **Negative Voltage Operation**

V <sub>1</sub>	Attenuation J <sub>1</sub> -J <sub>2</sub>	
-5	Insertion loss	
0	Full attenuation	

## **Positive Voltage Operation**

V <sub>1</sub>	Attenuation J <sub>1</sub> –J <sub>2</sub>	
V <sub>HIGH</sub>	Full attenuation	
0	Insertion loss	

 $V_{HIGH} = 5 \text{ V to } 8 \text{ V } (V_S = V_{HIGH} \pm 0.2 \text{ V}).$ 

## **Recommended Solder Reflow Profiles**

Refer to the "<u>Recommended Solder Reflow Profile</u>" Application Note.

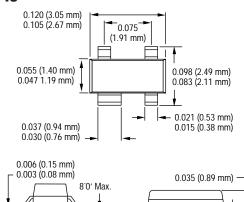
# **Tape and Reel Information**

Refer to the "Discrete Devices and IC Switch/Attenuators Tape and Reel Package Orientation" Application Note.

# **Optimum Tuning for Maximum Attenuation**

F (MHz)	C <sub>BP</sub>	Typical Maximum Attenuation
130	220 pF	21
730	15 pF	21
1925	1.6 pF	21

#### S0T-143



0.010 (0.25 mm)

0.005 (0.13 mm)



Copyright © 2002, 2003, 2004, 2005, 2006, 2007, Skyworks Solutions, Inc. All Rights Reserved.

Information in this document is provided in connection with Skyworks Solutions, Inc. ("Skyworks") products or services. These materials, including the information contained herein, are provided by Skyworks as a service to its customers and may be used for informational purposes only by the customer. Skyworks assumes no responsibility for errors or omissions in these materials or the information contained herein. Skyworks may change its documentation, products, services, specifications or product descriptions at any time, without notice. Skyworks makes no commitment to update the materials or information and shall have no responsibility whatsoever for conflicts, incompatibilities, or other difficulties arising from any future changes.

No license, whether express, implied, by estoppel or otherwise, is granted to any intellectual property rights by this document. Skyworks assumes no liability for any materials, products or information provided hereunder, including the sale, distribution, reproduction or use of Skyworks products, information or materials, except as may be provided in Skyworks Terms and Conditions of Sale.

THE MATERIALS, PRODUCTS AND INFORMATION ARE PROVIDED "AS IS" WITHOUT WARRANTY OF ANY KIND, WHETHER EXPRESS, IMPLIED, STATUTORY, OR OTHERWISE, INCLUDING FITNESS FOR A PARTICULAR PURPOSE OR USE, MERCHANTABILITY, PERFORMANCE, QUALITY OR NON-INFRINGEMENT OF ANY INTELLECTUAL PROPERTY RIGHT; ALL SUCH WARRANTIES ARE HEREBY EXPRESSLY DISCLAIMED. SKYWORKS DOES NOT WARRANT THE ACCURACY OR COMPLETENESS OF THE INFORMATION, TEXT, GRAPHICS OR OTHER ITEMS CONTAINED WITHIN THESE MATERIALS. SKYWORKS SHALL NOT BE LIABLE FOR ANY DAMAGES, INCLUDING BUT NOT LIMITED TO ANY SPECIAL, INDIRECT, INCIDENTAL, STATUTORY, OR CONSEQUENTIAL DAMAGES, INCLUDING WITHOUT LIMITATION, LOST REVENUES OR LOST PROFITS THAT MAY RESULT FROM THE USE OF THE MATERIALS OR INFORMATION, WHETHER OR NOT THE RECIPIENT OF MATERIALS HAS BEEN ADVISED OF THE POSSIBILITY OF SUCH DAMAGE.

Skyworks products are not intended for use in medical, lifesaving or life-sustaining applications, or other equipment in which the failure of the Skyworks products could lead to personal injury, death, physical or environmental damage. Skyworks customers using or selling Skyworks products for use in such applications do so at their own risk and agree to fully indemnify Skyworks for any damages resulting from such improper use or sale.

Customers are responsible for their products and applications using Skyworks products, which may deviate from published specifications as a result of design defects, errors, or operation of products outside of published parameters or design specifications. Customers should include design and operating safeguards to minimize these and other risks. Skyworks assumes no liability for applications assistance, customer product design, or damage to any equipment resulting from the use of Skyworks products outside of stated published specifications or parameters.

Skyworks, the Skyworks symbol, and "Breakthrough Simplicity" are trademarks or registered trademarks of Skyworks Solutions, Inc., in the United States and other countries. Third-party brands and names are for identification purposes only, and are the property of their respective owners. Additional information, including relevant terms and conditions, posted at www.skyworksinc.com, are incorporated by reference.